INTENDED PURPOSE

Allows self-collection of microliter capillary whole blood samples in a compatible sample collection reservoir that is shipped to an accredited laboratory for analysis.

For Research Use Only. Not for use in diagnostic procedures.

KIT DESCRIPTION

The Tasso+ Kit is a kit that includes the Tasso+ device and all supplies necessary to collect a blood sample. The Tasso+ device is a sterile, disposable blood lancing device. When collecting a sample, the device is held onto the skin by a mild adhesive. A sterile lancet punctures the skin with a press of the button, simultaneously this creates a slight vacuum that helps capillary blood flow under gravity into a compatible tube. After a predefined time period, or when the tube is full, the device is peeled off the skin. The tube is removed and capped for transport. The lancet is single use and automatically retracts into the device in a safe position after use.

KIT CONTENTS

Tasso Blood Lancing Device Compatible Tube, refer to manufacturer's labeling Heat Pack Bandage Alcohol Swab Return Bag with Absorbent Pad Instructions for Use



Follow local guidelines for discarding used sharps as a biohazard material.

Max Length: 5 mm Max Depth: 2 mm



First time using Tasso? Watch our instructional video: www.tassoinc.com/tassoplus-video or scan the QR code to access.

Contact us for help: 1-800-257-2370

PN0781-01, 02

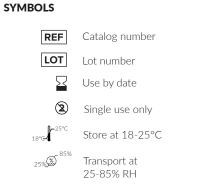
WARNINGS

Not intended for more than one use. Do not use on more than one patient. Improper use of blood lancets can increase the risk of inadvertent transmission of bloodborne pathogens, particularly in settings where multiple patients are tested.

PRECAUTIONS

For use only on a single patient. Discard the entire device after use. Do not use after expiration date. Single use only. Keep out of reach of children. Minor bruising or residual marks may occur at the sample collection site. Do not resterilize. For external use only. Use while seated as fainting may occur with any blood sampling procedure. Not for use on infant heels. Refer to manufacturer's instructions for individual components. Do not use if tray has been opened or damaged.

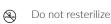
Use personal protective equipment when handling biohazardous materials.



Ti Consult instructions for use \wedge This device contains sharps \bigotimes Do not use if package is

STERILE R Sterilized by irradiation

damaged





Tasso, Inc.

400 2nd Ave W. Seattle, WA 98119 USA +1 800-257-2370 | www.tassoinc.com



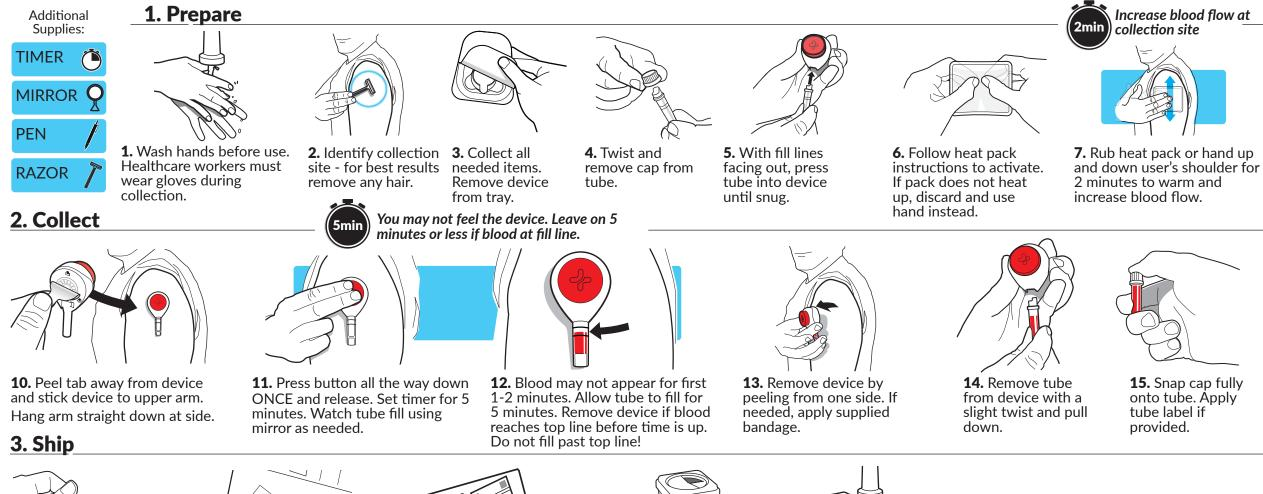


Research Use Only.





Not for use in diagnostic procedures.





17. Place tube in clear return bag and press to seal. Do not remove pad.



18. Record time and date on return bag label.



19. Follow provided instructions to return user's sample to the lab.



21. Wash hands

after use.

20. Follow local guidelines for discarding all materials.



8. Clean area with alcohol pad and allow to dry.



9. Remove clear cover from red button.



16. Gently invert tube 10 times to mix the blood. Tap or flick tube to get blood moving. Any gel in tube will not mix with blood.